Fiche technique



Tiny RS-485 Remote I/O Modules



Introduction

The tM-P4C4 provides 4 channels for digital input and 4 channels for digital output, each of which features photocouple isolation. The tM-P4C4 supports sink-type output with short circuit protection, while input is source-type. All input channels can be used an 16-bit counters. There are options for configuring power-on and safe digital output values. 4 kV ESD protection and 3750 $V_{\rm DC}$ intra-module isolation are also provided.

Applications _

- All Kinds of On/Off Control
- Industrial Automation
- Industrial Machinery
- Building Automation
- Food and Beverage Systems
- Semiconductor Fabrication
- Control Systems

System Specifications

Communication		
Interface	RS-485	
Format	(N, 8, 1), (N, 8, 2), (O, 8, 1), (E, 8, 1)	
Baud Rate	1200 ~ 115200 bps	
Protocol	DCON, Modbus/RTU, Modbus/ASCII	
Dual Watchdog	Yes, Module (2.3 seconds), Communication (Programmable)	
LED Indicators		
Power	1 LED as Power Indicator	
Isolation		
Intra-module Isolation, Field-to-Logic	3750 Vpc	
EMS Protection		
ESD (IEC 61000-4-2)	±4 kV Contact for Each Terminal	
	±8 kV Air for Random Point	
EFT (IEC 61000-4-4)	±4 kV for Power	
Power Requirements		
Reverse Polarity Protection	Yes	
Powered from Terminal Block	Yes, 10 ~ 30 Voc	
Consumption	0.5 W Max.	
Mechanical		
Dimensions (W x L x H)	52 mm x 98 mm x 27 mm	
Installation	DIN-Rail Mounting	
Environment		
Operating Temperature	-25 ~ +75 °C	
Storage Temperature	-30 ~ +75 °C	
Humidity	10 ~ 95% RH, Non-condensing	

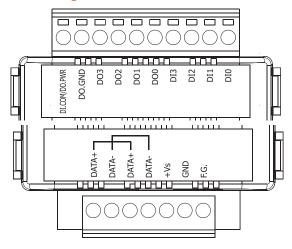
Digital Input & Digital Output

Features

- Sink-type Digital Outputs
- Source-type Digital Inputs
- Photocouple Isolation
- All Channels Can Be Used As 16-bit Counters
- Dual Watchdog
- Configurable Power-on Value Settings
- Configurable Safe Value Settings
- Cost-effective
- Wide Operating Temperature Range: -25 °C ~ +75 °C



Pin Assignments



■ I/O Specifications

Digital Input/Counter		
Input Channels		4
Туре		Wet Contact (Source)
On Voltage Level		+3.5 Vpc ~ 50 Vpc
Off Voltage Level		+1 V Max.
Input Impedance		10 KΩ, 0.66 W
	Channels	4
Counters	Max. Count	65535 (16-bit)
Counters	Max. Input Frequency	100 Hz
	Min. Pulse Width	5 ms
Overvoltage Protection		70 V _{DC}
Digital Output		
Output Channels		4
Туре		Isolated Open Collector (Sink)
Max. Load Current		700 mA/channel
Load Voltage		3.5 V _{DC} ~ 50 V _{DC}
Overvoltage Protection		60 Vpc
Overload Protection		Yes
Short Circuit Protection		Yes
Power-on Value		Yes, Programmable
Safe Value		Yes, Programmable

AmpliconFrance.com

PC Industriels et Instrumentation pour l'industrie

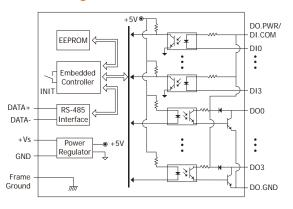


Wire Connections _

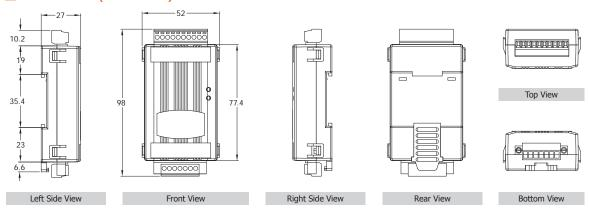
Digital Input/ Counter	ON State Readback as 1	OFF State Readback as 0
	+3.5 ~ +50 Vpc	OPEN or <1 Vpc
Source	DIX 10K TO other channels	DIX 10K TO other channels

Output Type	ON State Readback as 1	OFF State Readback as 0
	Relay ON	Relay OFF
Drive Relay	DI.COMDO.PWR DOX DO.GND	DI.COM/DO.PWR DOX DOX DO.GND
Resistance Load	DI.COM/DO PWR DOx DO.GND	+ DI.COM/DO.PWR DOX DO.GND

Block Diagram .



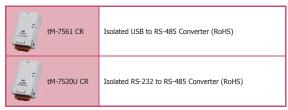
Dimensions (Units: mm)



Ordering Information

4-channel Isolation Digital Input and 4-channel Isolation Digital Output Module (RoHS)

Related Products



	tM-7510U CR	Isolated RS-485 Repeater (RoHS)
Town and I	MDR-20-24 CR	24W Single Output Industrial DIN Rail Power Supply (RoHS)

AmpliconFrance.com

Tél: 04 37 28 30 34

PC Industriels et Instrumentation pour l'industrie

